FOOT SWITCH



>> Features

- · Momentary pedal action versions available
- Metal die-cast and plastic body are available

»Product Selection

EFS - 🗆

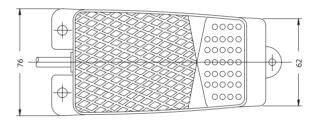
1 2

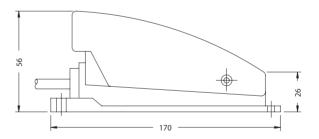
1.TYPET 2.RATING

EFS	A: 15A 250VAC
	B: 10A 250VAC
EFS-D TYPE	10A 250VAC
FS TYPE	1: 10A 250VAC

EFS-A EFS-B







HIGHLY

G1

Design, specifications are subject to change without notice.

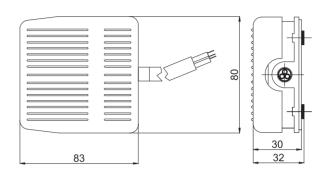
FOOT SWITCH



>> Dimensions

EFS-D






- 100 -

24

FS-1





G2

Design, specifications are subject to change without notice.